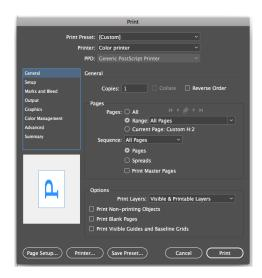
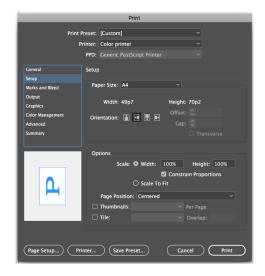


Draft Instructions

Please follow the following steps in order to get the correct draft

- · Download the PDF and Print it out on A4 size Paper.
- · Ensure that your Printer is set to General and Page Position is Centered.





- · Cut along the outer margins printed on the sheets
- \cdot Join the sheets together following the number pattern on them, as shown in the reference image below
- · Your Draft is Ready

Size Chart

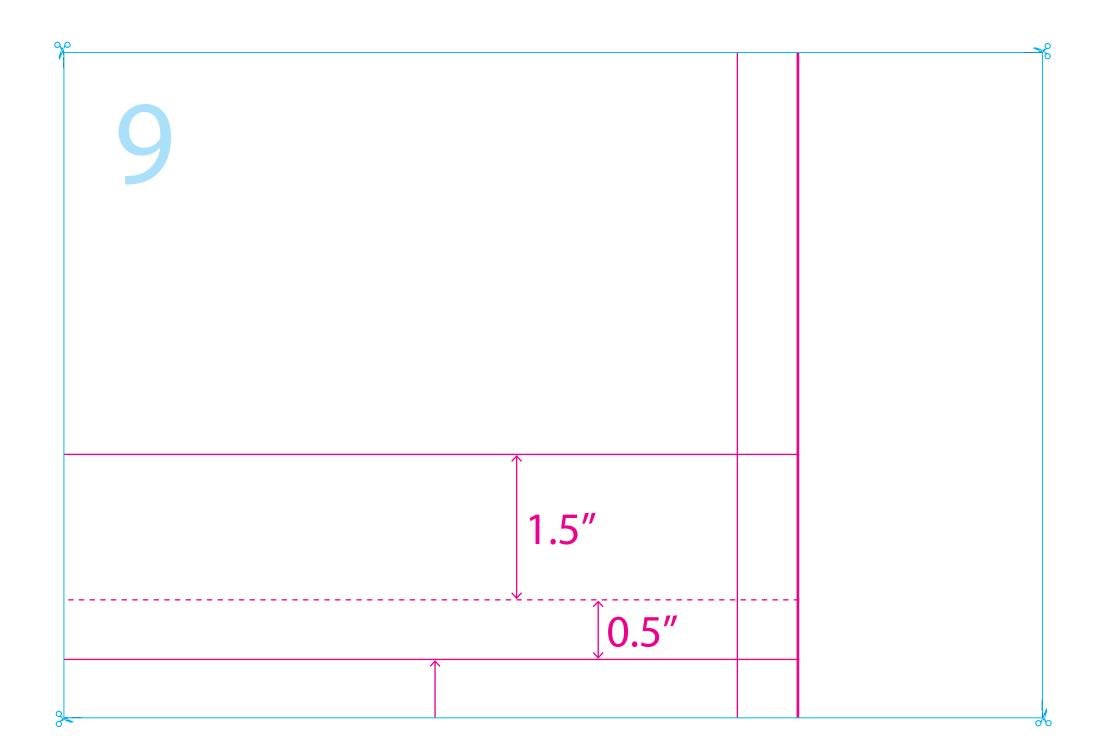
| Womens Size / Measurements | XS | S | М | L | XL |
|----------------------------|-------|-------|-------|-------|-------|
| Skirt length | 15" | 16.5" | 17" | 18" | 18.5″ |
| Waist round | 24.5" | 26" | 29" | 31.5" | 33.5" |
| Hip round | 33.5" | 34.5" | 36.5" | 39.5" | 41.5" |

Waist Line

Qp 25.5 " Qp "Z. ſ Size

Skirt - 9 Large Qp 90

Hem Level Layered Skirt - 1 QP



Hem Level Layered Skirt - 2 QP

